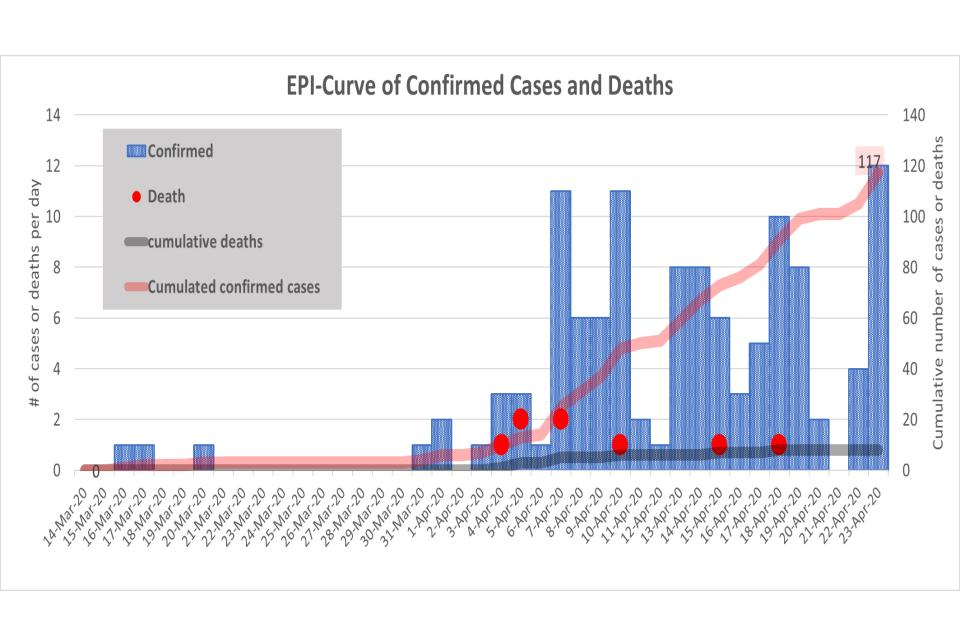




Liberia COVID-19 Daily Sitrep 39 (23rd April 2020)

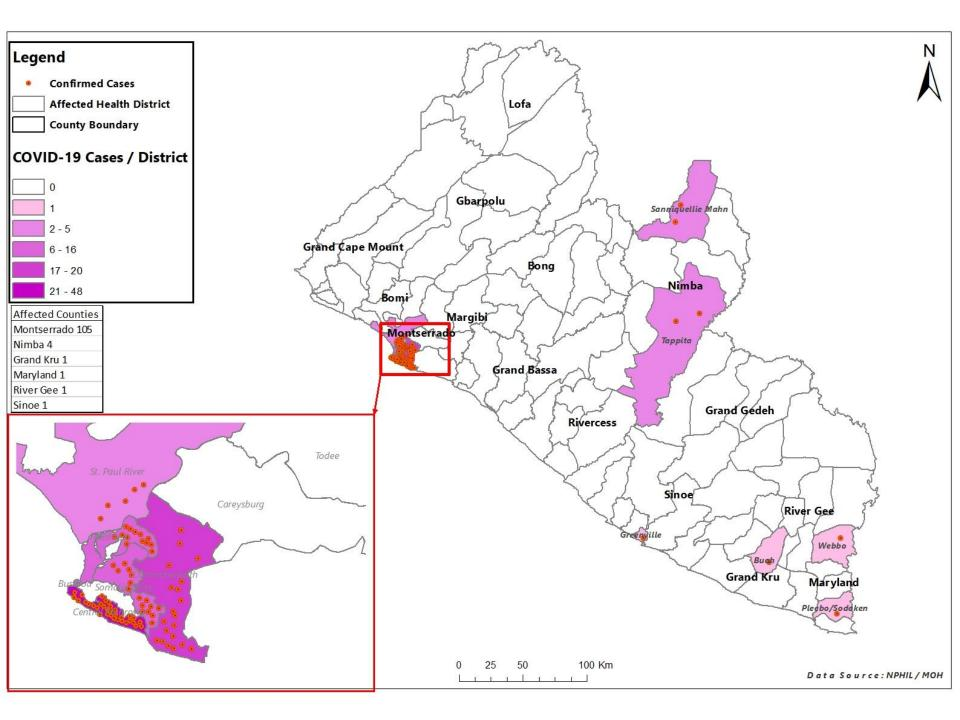
COVID-19 Case and Death Summary by County

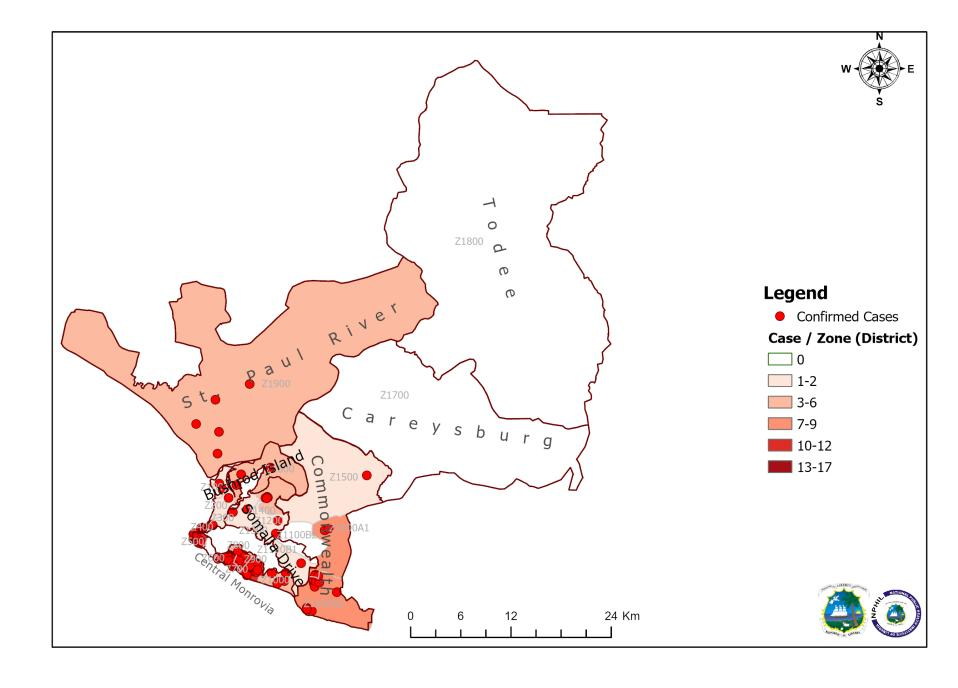
			CUMULATIVE				
	New suspected and High Risk cases (Alive		Laboratory Confirmed Cases	Confirmed Cases on	Cases & Deaths (16 March-April 23rd 2020)		
County	Total	Suspect	High Risk	(Alive and Dead)	Contact List	Confirmed	Deaths
Grand Kru	0	0	0	0	0	1	0
Maryland	0	0	0	1	0	1	0
Montserrado	3	2	1	8	0	109	7
Nimba	0	0	0	2	0	4	1
River Gee	0	0	0	1	0	1	0
Sinoe	0	0	0	0	0	1	0
NATIONAL	3	2	1	12	0	117	8



Healthcare Worker (HCW) Cases and Deaths

	DAILY REPORT					CUMULATIVE	
	New suspected and High Risk cases (Alive and Dead)			Laboratory Confirmed Cases (Alive and Dead)		Laboratory Confirmed Cases (Alive and Dead)	
County	Total	Suspect	High Risk	Alive	Dead	Alive	Dead
Grand Kru	0	0	0	0	0	0	0
Maryland	0	0	0	0	0	0	0
Montserrado	0	0	0	0	0	31	1
Nimba	0	0	0	0	0	0	0
River Gee	0	0	0	0	0	0	0
Sinoe	0	0	0	0	0	0	0
NATIONAL	0	0	0	0	0	31	1





Precautionary Observation Centers (POC): Admission and Discharges

	Pre				
County	New admissions	Currently in POC	Daily Discharge from Recovery POC	Cumulative Discharges (not including transferred)	Moved to Treatment
_				•	
Grand Kru	0	0	0	0	0
Maryland	0	0	0	0	0
Montserrado	1	36	0	0	0
Nimba	0	0	0	0	0
River Gee	0	0	0	0	0
Sinoe	0	0	0	0	0
NATIONAL	1	36	0	0	0

Suspect Ward: Admission and Discharges

	New admissions	Currently in Isolation	Discharges (not including transferred)	Moved to Treatment
Grand Kru	0	0	0	0
Maryland	0	0	0	0
Montserrado	3	7	0	0
Nimba	0	0	0	0
River Gee	0	0	0	0
Sinoe	0	0	0	0
NATIONAL	3	7	0	0

Admissions, Currently in Treatment, and Discharges

	COVID-19 Treatment Units							
Treatment Unit	New admissions	Discharges	Cumulative Discharges	*Currently in treatment	Available Bed Occupancy (%)			
14 Military Hospital	1	0	25	65	59.1			
Rally Time Hospital Grand Kru	0	0	0	1	33.3			
Jackson F. Doe Hospital, Nimba	0	0	0	0	0			
Maryland	0	0	0	0	0			
Rivergee	0	0	0	0	0			
Total	1	0	25	66				

^{*61} confirmed patients + 4 special cases in 14-Military Hospital

Laboratory Samples Evaluated

Laboratory	Total	New Positive	Repeat Positive	Initial Negative	Repeat Test Negative	Indeterminate
LIBR	27	12	5	6	1	3

Contact Tracing Summary

Number of Contacts line listed and monitored as of 23 April 2020

	Cumulative	Montserrado*	Grand Kru	Nimba	Sinoe
Total contacts line listed	1509 (3 new)	1264	27	182	64
Number of health workers as contacts	271 (0 new)	244	0	12	15
Contacts became a case	48 (0 new)	47	1	0	0
Contacts completed 14 days	962 (0 new)	824	0	138	0
Contacts under follow up	534 (0 new)	393	27	50	64

^{*}Data reconciliation is currently ongoing in Montserrado thereby leading to incomplete information on the county record. The national team is closely working with the county to resolve on the completion of the data cleaning

Current, ineffectual interventions

- Social distancing- poorly enforced
- Handwashing- not readily adhered to
- Facemask use- poorly implemented
- Quarantine/Isolation- 80% implemented (suspected and confirmed cases take average of 2 days to be quarantined)

Game Changers

- Enforce public facemask!!!!!
- Reinforce Social Distancing (markets, banks, etc)
- Continue Hand washing with soap and water/sanitizer
- Isolate confirmed cases within 12 hours instead of 2 days
- Reduce/eliminate inter-county travels except for responders and essential commodities

Targeted, coordinated intervention at case Clusters

- Secure buildings within the clusters for coordinated intervention
- Set-up specimen collection teams in the clusters
- Make case investigators available
- Initiate structural case findings in the clusters
- Continue and ramp up contacts monitoring

Ensuring Compliance and improving efficiency

- Concomitant distribution of food and kind in the cluster
- Have psychosocial teams available to minimize stress
- Target messages for the situation

Actions, Issues and Constraints

 Reconciliation of data with Montserrado County Health Team

Thank you for Listening