



Liberia COVID-19 Daily Sitrep 43 (27th April 2020)

Summary of COVID-19 Cases by Reporting County, Liberia, 16 Mar - 27 Apr 2020

	DA						
	New Su	spected ar	nd High				
		Risk Cases					
County	Suspect	High Risk	Total				
Grand Kru	0	0	0				
Margibi	1 0 1						
Maryland	1 0 1						
Montserrado	0 0 0						
Nimba	2 4 6						
River Gee	0 0 0						
Sinoe	0 0 0						
NATIONAL	4	4	8				

LY REPORT		
		CUMULATIVE
Laboratory	Confirmed Cases	CASES
Confirmed Cases	on Contact List	Confirmed
0	0	1
1	0	3
0	0	1
7	1	129
0	0	5
0	0	1
0	0	1
8	1	141

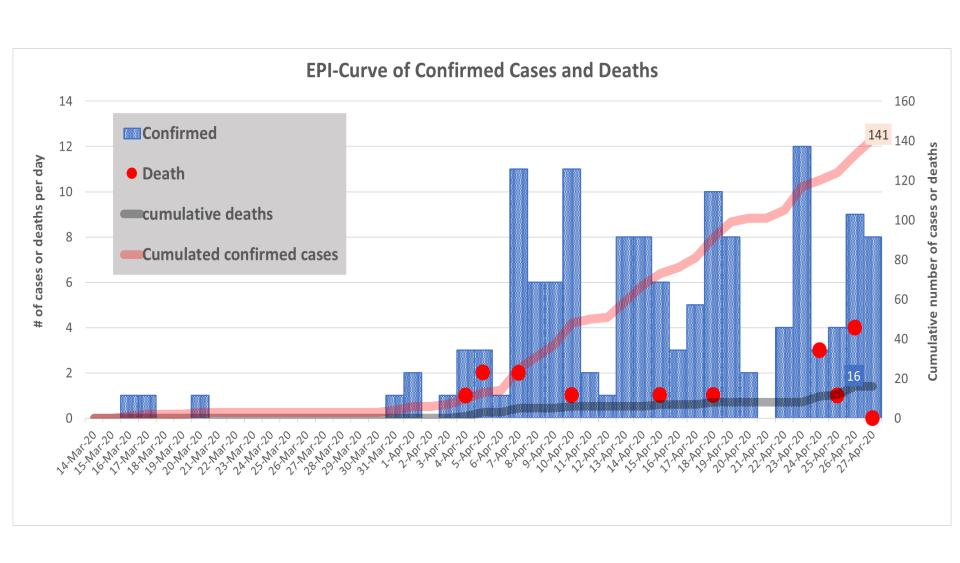
Summary of COVID-19 Deaths by Reporting County, Liberia, 16 Mar - 27 Apr 2020

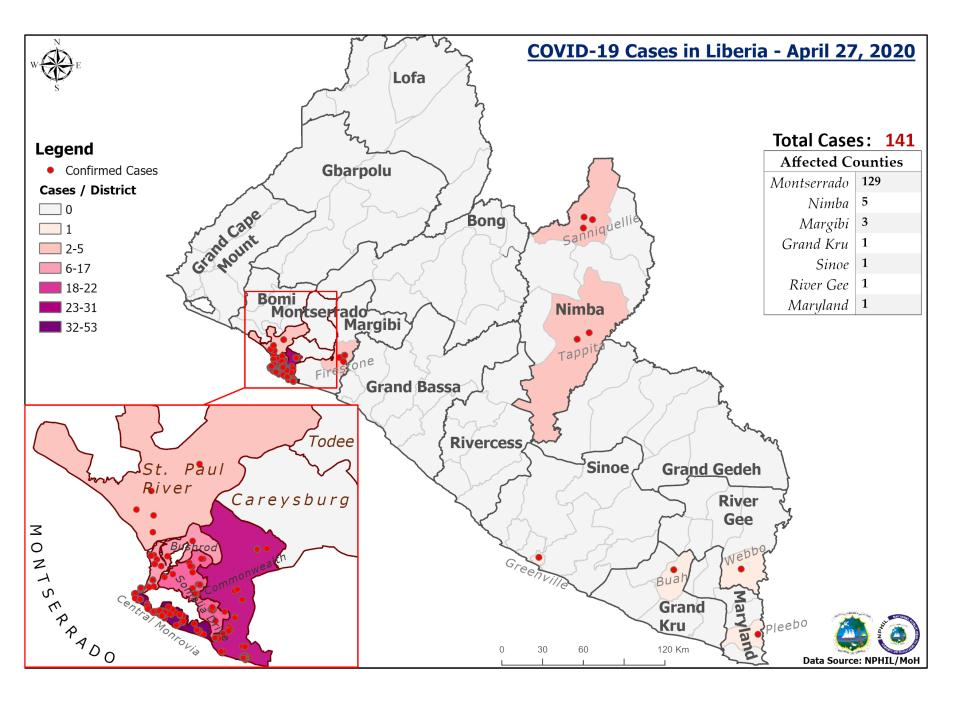
	New Suspected Laboratory Confirmed Deaths			Confirmed Deaths on	CUMULATIVE	
County	Deaths	Treatment Unit	Health facility	Community	Contact List	DEATHS
Grand Kru	0	0	0	0	0	0
Maryland	0	0	0	0	0	0
Margibi	0	0	0	0	0	1
Montserrado	0	0	0	0	0	12
Nimba	0	0	0	0	0	3
River Gee	0	0	0	0	0	0
Sinoe	0	0	0	0	0	0
NATIONAL	0	0	0	0	0	16

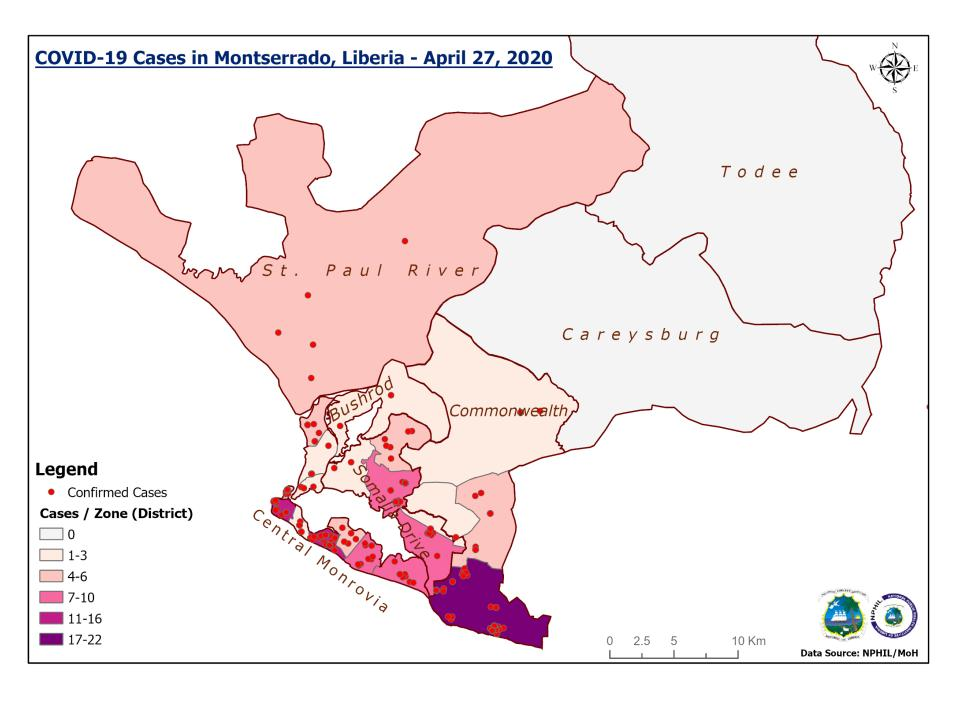
Daily and Cumulative Healthcare Worker (HCW) COVID-19 Cases and Deaths by County, Liberia, 16 Mar - 27 Apr 2020

			D	AILY REPO	ORT			
County	New Suspected & High Risk Cases (Alive) Suspect High Risk Total				Laboratory Confirmed Cases	Confirmed Cases on Contact List	(ALIVE &	
Grand Kru	0	0	0	Death 0	0	0	0	
Margibi	0	0	0	0	0	0	1	<u> </u>
Maryland	0	0	0	0	0	0	0	
Montserrado	0	0	0	0	0	0	31	
Nimba	0	0	0	0	0	0	0	
River Gee	0	0	0	0	0	0	0	
Sinoe	0	0	0	0	0	0	0	
NATIONAL	0	0	0	0	0	0	32	

CUMULATIVE CASES (ALIVE & DEAD)						
Confirmed	Deaths					
0	0					
1	0					
0	0					
31	1					
0	0					
0	0					
0	0					
32	1					







Precautionary Observation Centers (POC): Admission and Discharges

County	New admissions	Currently in POC	Daily Discharges	Cumulative Discharges (not including transferred)	Moved to Treatment
Grand Kru	0	15	7	7	0
Maryland	0	0	0	0	0
Montserrado	0	55	4	7	0
Nimba	4	56	0	0	0
River Gee	0	0	0	0	0
Sinoe	0	0	0	0	0
NATIONAL	4	126	11	14	0

14 Military Hospital Treatment Unit Daily Report – April 27, 2020

14 Military Hospital Treatment Unit							
New admissions	Discharges	Deaths	Currently in treatment	Available Bed Occupancy (%)			
4	18	0	58	52.7%			

^{*56} confirmed patients + 2 special cases = 58 total in treatment

^{*16} recovered patients + 2 Special cases = 18 discharges

^{*} Total recovered patients & Discharged from TU = 45

Admissions, Currently in Treatment, and Discharges

COVID-19 Treatment Units								
	New		Cumulative	Currently in				
Treatment Unit	admissions	Discharges	Discharges	Treatment Unit				
Rally Time Hospital, Grand Kru	0	0	0	1				
Jackson F. Doe Hospital, Nimba	0	0	0	0				
Pleebo Health Center, Maryland	0	0	0	1				
River Gee	0	0	0	1				
F. J. Grant Hospital, Sinoe	0	0	0	1				
Total	0	0	0	4				

^{*}As of the reporting date only 1 special case in the 14-Military Hospital

Laboratory Samples Evaluated – April 27, 2020

Laboratory	Total	New Positive	Repeat Positive	Initial Negative	Repeat Test Negative	Indeterminate
NPHRL	57	8	4	28	10	7
Total	57	8	4	28	10	7

Summary of COVID-19 Contact Tracing in Response Counties

Indicators	Cumulative	Montserrado*	Margibi	Maryland	Grand Kru	River Gee	Nimba	Sinoe
Total contacts line listed	1850 (60 new)	1283	66	32	86	19	264	100
Number of health workers as contacts	361 (0 new)	256	54	15	0	1	20	15
Contacts became a case	48 (0 new)	47	0	0	1	0	0	0
Contacts completed 14 days	1074 (0 new)	936	0	0	0	0	138	0
Contacts under follow up	736 (60 new)	307	66	32	86	19	126	100

^{*}Data reconciliation is currently ongoing in Montserrado thereby leading to incomplete information on the county record. The national team is closely working with the county to resolve on the completion of the data cleaning

Thank you for Listening