



Liberia COVID-19 Daily Sitrep 50 (4th May 2020)

Summary of COVID-19 Cases by Reporting County, Liberia, 16 Mar – 4 May 2020

			DAI	LY REPORT		
	New Sus	spected a	and High	Laboratory	Confirmed	CUMULATIVE
	F	Risk Case:	S	Confirmed	Cases on	CASES
County	Suspect	Suspect Risk Total		Cases	Contact List	Confirmed
Gbarpolu	0	0	0	1	0	1
Grand Kru	0	0	0	0	0	1
Margibi	0	0	0	0	0	3
Maryland	0	0	0	0	0	1
Montserrado	18	0	18	3	0	156
Nimba	0	0	0	0	0	6
River Gee	0	0	0	0	0	1
Sinoe	0	0	0	0	0	1
NATIONAL	18	0	18	4	0	170

Demographic Breakdown (Gender & Age) of Confirmed COVID-19 Cases (March 16 – May 4, 2020)

	<15 y	/ears	15 -	- 34	35 -	- 54	5!	5+	All a	ages	Total
County	М	F	M	F	M	F	M	F	M	F	Confirm
Gbarpolu	0	0	0	0	1	0	0	0	1	0	1
Grand Kru	0	0	1	0	0	0	0	0	1	0	1
Margibi	0	0	0	0	2	0	0	1	2	1	3
Maryland	0	0	1	0	0	0	0	0	1	0	1
Montserrado	7	8	23	17	49	18	25	9	104	52	156
Nimba	0	0	0	0	3	2	1	0	4	2	6
River Gee	0	0	0	0	1	0	0	0	1	0	1
Sinoe	0	0	0	0	1	0	0	0	1	0	1
National	7	8	25	17	56	20	26	10	115	55	170

Demographic Breakdown (Gender & Age) of Confirmed COVID-19 Deaths (March 16 – May 4, 2020)

	<15 y	/ears	15 -	- 34	35 -	- 54	5!	5+	All a	ages	Total
County	M	F	M	F	M	F	M	F	M	F	Confirmed
Gbarpolu	0	0	0	0	1	0	0	0	1	0	1
Grand Kru	0	0	0	0	0	0	0	0	0	0	0
Margibi	0	0	0	0	0	0	0	1	0	1	1
Maryland	0	0	0	0	0	0	0	0	0	0	0
Montserrado	0	0	0	0	6	3	5	1	11	4	15
Nimba	0	0	0	0	1	1	1	0	2	1	3
River Gee	0	0	0	0	0	0	0	0	0	0	0
Sinoe	0	0	0	0	0	0	0	0	0	0	0
National	0	0	0	0	8	4	6	2	14	6	20

Summary of COVID-19 Deaths by Reporting County, Liberia, 16 Mar – 4 May 2020

			DA	ILY RE	PORT	1			
		Labo	ratory	Con'	firmed	l Dea	ths		
County	New Suspected Deaths	COVID-19 Treatment Unit	Total in COVID-19 Treatment Unit	Health Facility	Total in Health Facility	Community	Total in Community	Confirmed Deaths on Contact List	CUMULATIVE DEATHS
Gbarpolu	0	0	0	1	0	0	0	0	1
Grand Kru	0	0	0	0	0	0	0	0	0
Maryland	0	0	0	0	0	0	0	0	0
Margibi	0	0	0	0	1	0	0	0	1
Montserrado	0	1	1	0	3	0	10	0	15
Nimba	0	0	0	0	2	0	1	0	3
River Gee	0	0	0	0	0	0	0	0	0
Sinoe	0	0	0	0	0	0	0	0	0
NATIONAL	0	1	1	1	6	0	11	0	20

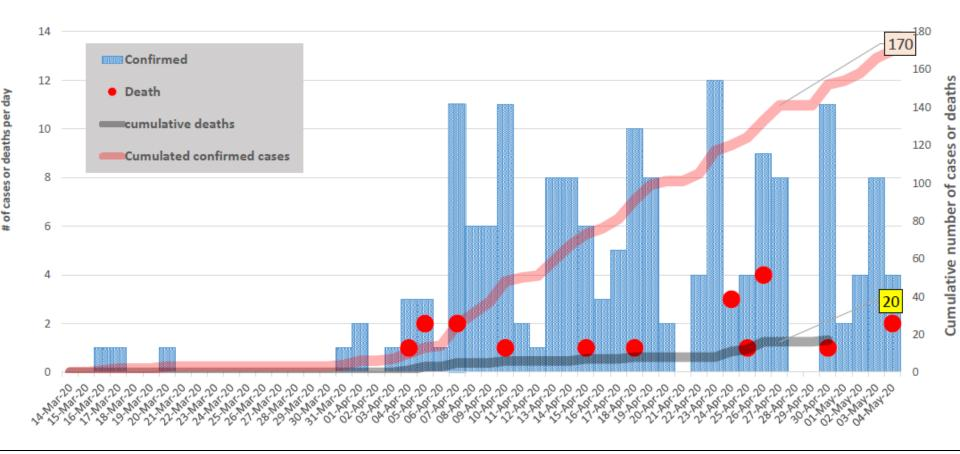
Daily and Cumulative Healthcare Worker (HCW) COVID-19 Cases and Deaths by County, Liberia, 16 Mar – 4 May 2020

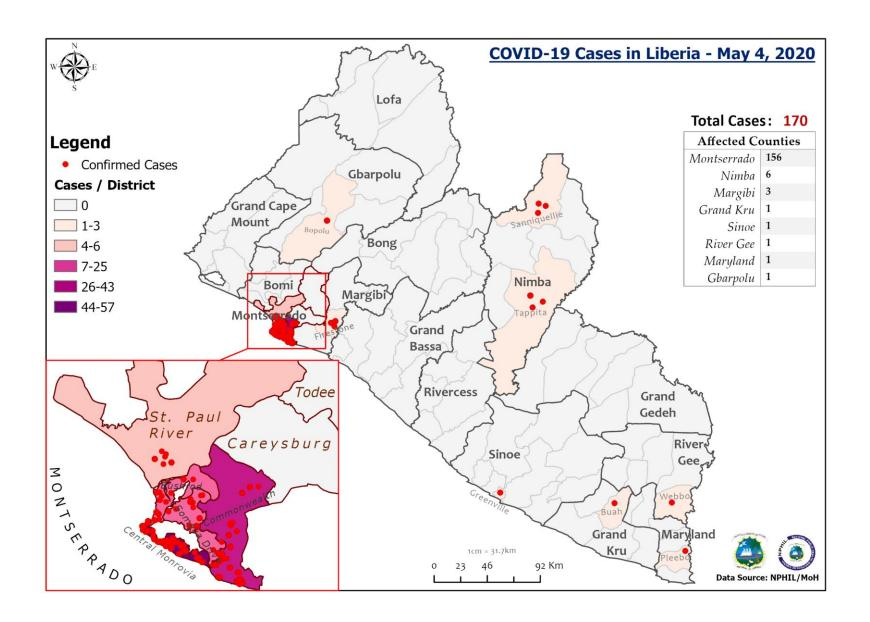
			D	AILY REPO	ORT				
	New Suspe Cas		•	New Suspect	Laboratory Confirmed	Confirmed Cases on	CUMULATIVE CASES (ALIVE & DEAD)		
County	Suspect	High Risk	Total	Death	Cases	Contact List	Confirmed	Deaths	
Grand Kru	0	0	0	0	0	0	0	0	
Margibi	0	0	0	0	0	0	1	1	
Maryland	0	0	0	0	0	0	0	0	
Montserrado	0	0	0	0	0	0	32	1	
Nimba	0	0	0	0	0	0	0	0	
River Gee	0	0	0	0	0	0	0	0	
Sinoe	0	0	0	0	0	0	0	0	
NATIONAL	0	0	0	0	0	0	33	2	

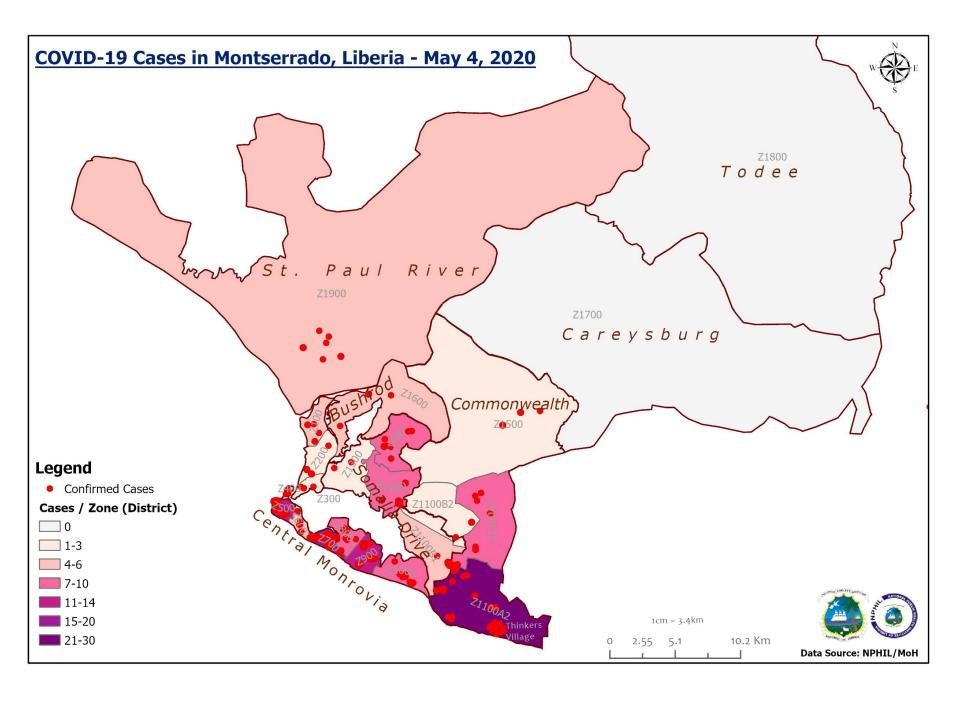
Cadre Cases and Deaths by Health Care Workers (16 March – 4 May)

Health Care Worker Cadre	Montserrado		Margibi		Nimba		Rivergee		Sinoe		Grand Kru		National	
	Cases	Deaths	Cases	Deaths	Cases	Deaths	Cases	Deaths	Cases	Deaths	Cases	Deaths	Cases	Deaths
Doctors	5	0	0	0	0	0	0	0	0	0	0	0	5	0
Pharmacists	1	0	0	0	0	0	0	0	0	0	0	0	1	0
Nurses	15	1	0	0	0	0	0	0	0	0	0	0	15	1
Radiologist	1	0	0	0	0	0	0	0	0	0	0	0	1	0
Physician Assistants	0	0	0	0	0	0	0	0	0	0	0	0	0	0
Lab Technician	3	0	0	0	0	0	0	0	0	0	0	0	3	0
Environmental Health Technicians	6	0	0	0	0	0	0	0	0	0	0	0	6	0
Microbiologist	1	0	0	0	0	0	0	0	0	0	0	0	1	0
Dieticians	0	0	1	1	0	0	0	0	0	0	0	0	0	1
Psychosocial Worker	1	0	0	0	0	0	0	0	0	0	0	0	1	0
Total:	32	1	1	1	0	0	0	0	0	0	0	0	33	2

EPI-Curve of Confirmed Cases and Deaths







Precautionary Observation Centers (POC): Admission and Discharges

		Precautio	nary Observati	ion Centers	
	New	Currently	Daily Cumulative Discharges (not		Moved to
County	admissions	in POC	Discharges	including transferred)	Treatment
Grand Kru	0	15	0	7	0
Maryland	0	23	0	0	0
Montserrado	0	38	0	23	0
Nimba*	0	12	0	5	0
River Gee	0	0	0	0	0
Sinoe	0	0	0	0	0
NATIONAL	0	88	0	35	0

^{*45} high risk contacts are being monitored outside of Precautionary Observation Center and currently only 12 within POC

Treatment Unit Daily Report – May 4, 2020

	14 Military Hospital Treatment Unit											
New admissions	Daily Discharges	Cumulative Recoveries	Daily Deaths	Cumulative Deaths	Currently in treatment	Available Bed Occupancy (%)						
5	5	64	0	1	56	93%						

Demog	Demographic Breakdown of Cases at 14 Military Hospital											
Total Census	Total Adult	Total Children	Total Female	Total Male	Total Confirm	Others	Pregnant	Children				
								<1	1-5	6-10	11-17	
56	47	9	20	36	56	0	0	0	1	1	7	

Admissions, Currently in Treatment, and Discharges

COVID-19 Treatment Units											
	New		Cumulative	Currently in							
Treatment Unit	admissions	Discharges	Discharges	Treatment Unit							
Rally Time Hospital, Grand Kru	0	0	0	1							
Jackson F. Doe Hospital, Nimba	0	0	0	1							
Ganta Methodist Hospital, Nimba	0	0	0	1							
Pleebo Health Center, Maryland	0	0	0	1							
Fish Town Hospital, River Gee	0	0	0	1							
F. J. Grant Hospital, Sinoe	0	0	0	1							
Total	0	0	0	6							

Laboratory Samples Evaluated – May 4, 2020

Laboratory	Total	New Positive	Repeat Positive	Initial Negative	Repeat Test Negative	Indeterminate
NPHRL	25	4	4	16	1	0
Total	25	4	4	16	1	0

Summary of COVID-19 Contact Tracing in Response Counties

Indicators	Cumulative	Montserrado*	Margibi	Maryland	Grand Kru	River Gee	Nimba	Gbarpolu	Sinoe
Total contacts line listed	2266 (41 new)	1645	84	37	97	41	250	9	103
Number of health workers as contacts	379 (1 new)	256	67	15	0	1	24	1	15
Contacts became a case	56 (4 new)	54	1	0	1	0	0	0	0
Contacts completed 14 days	1282 (120 new)	1095	0	0	8	0	179	0	0
Contacts under follow up	840 (41 new)	343	84	37	91	41	132	9	103

^{*}Data reconciliation is currently ongoing in Montserrado thereby leading to incomplete information on the county record. The national team is closely working with the county to resolve on the completion of the data cleaning

Thank you for Listening