



Liberia COVID-19 Daily Sitrep 60 (14th May 2020)

Summary of COVID-19 Cases by Reporting County, Liberia, 16 Mar – 14 May 2020

			DAI	LY REPORT		
	New Sus	spected a	nd High	Laboratory	Confirmed	CUMULATIVE
	F	Risk Cases	5	Confirmed	Cases on	CASES
County	Suspect	Risk	Total	Cases	Contact List	Confirmed
Gbarpolu	0	0	0	1	0	7
Grand Bassa	0	0	0	1	0	1
Grand Kru	0	3	3	0	0	1
Margibi	0	0	0	0	0	13
Maryland	0	0	0	0	0	1
Montserrado	0	0	0	2	0	188
Nimba	0	0	0	0	0	6
River Gee	0	0	0	0	0	1
Sinoe	0	0	0	0	0	1
NATIONAL	0	3	3	4	0	219

Demographic Breakdown (Gender & Age) of Confirmed COVID-19 Cases (March 16 – May 14, 2020)

	<15 y	ears/	15 - 34		35 -	- 54	55	5+	All a	ages	Total
County	M	F	M	F	M	F	M	F	М	F	Confirm
Gbarpolu	1	2	0	0	1	1	1	1	3	4	7
Grand Bassa	0	0	1	0	0	0	0	0	1	0	1
Grand Kru	0	0	1	0	0	0	0	0	1	0	1
Margibi	0	0	0	2	2	3	2	4	4	9	13
Maryland	0	0	1	0	0	0	0	0	1	0	1
Montserrado	9	9	31	20	58	20	28	13	126	62	188
Nimba	0	0	0	0	3	2	1	0	4	2	6
River Gee	0	0	0	0	1	0	0	0	1	0	1
Sinoe	0	0	0	0	1	0	0	0	1	0	1
National	10	11	34	22	66	26	32	18	142	77	219

Demographic Breakdown (Gender & Age) of Confirmed COVID-19 Deaths (March 16 – May 14, 2020)

	<15 y	/ears	15 -	- 34	35 - 54		5!	5+	All ages		Total
County	М	F	М	F	М	F	M	F	М	F	Confirmed
Gbarpolu	0	0	0	0	1	0	0	0	1	0	1
Grand Kru	0	0	0	0	0	0	0	0	0	0	0
Margibi	0	0	0	0	0	0	0	1	0	1	1
Maryland	0	0	0	0	0	0	0	0	0	0	0
Montserrado	0	0	0	0	6	3	5	1	11	4	15
Nimba	0	0	0	0	1	1	1	0	2	1	3
River Gee	0	0	0	0	0	0	0	0	0	0	0
Sinoe	0	0	0	0	0	0	0	0	0	0	0
National	0	0	0	0	8	4	6	2	14	6	20

Summary of COVID-19 Deaths by Reporting County, Liberia, 16 Mar – 14 May 2020

			DA	ILY RE	PORT	ı			
		Labo	ratory	Con [•]	firmed	l Dea	ths		
County	New Suspected Deaths	COVID-19 Treatment Unit	Total in COVID-19 Treatment Unit	Health Facility	Total in Health Facility	Community	Total in Community	Confirmed Deaths on Contact List	CUMULATIVE DEATHS
Gbarpolu	0	0	0	0	1	0	0	0	1
Grand Kru	_ 2	0	0	0	0	0	0	0	2
Maryland	0	0	0	0	0	0	0	0	0
Margibi	0	0	0	0	1	0	0	0	1
Montserrado	0	0	1	0	3	0	11	0	15
Nimba	0	0	0	0	2	0	1	0	3
River Gee	0	0	0	0	0	0	0	0	0
Sinoe	0	0	0	0	0	0	0	0	0
NATIONAL	2	0	1	0	7	0	12	0	22

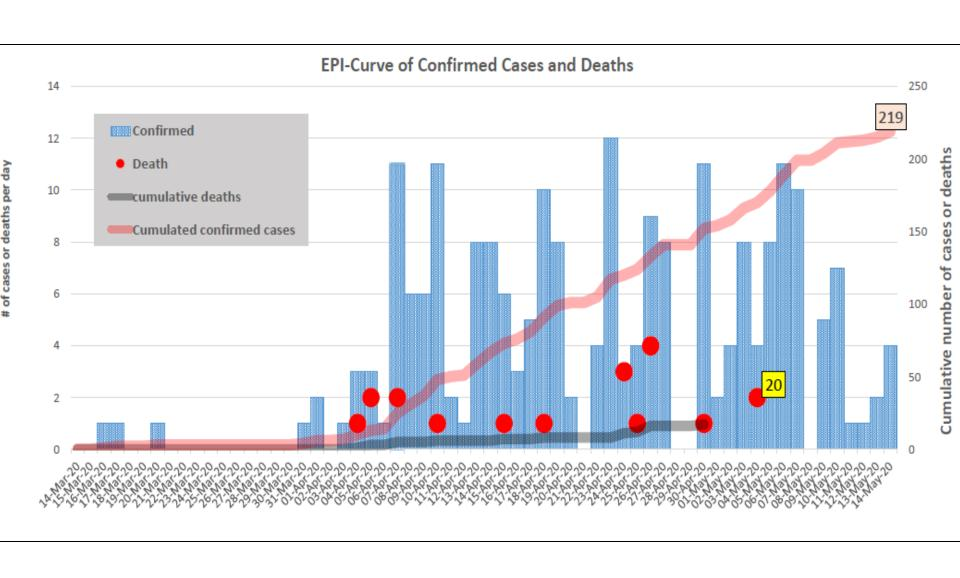
Daily and Cumulative Healthcare Worker (HCW) COVID-19 Cases and Deaths by County, Liberia, 16 Mar – 14 May 2020

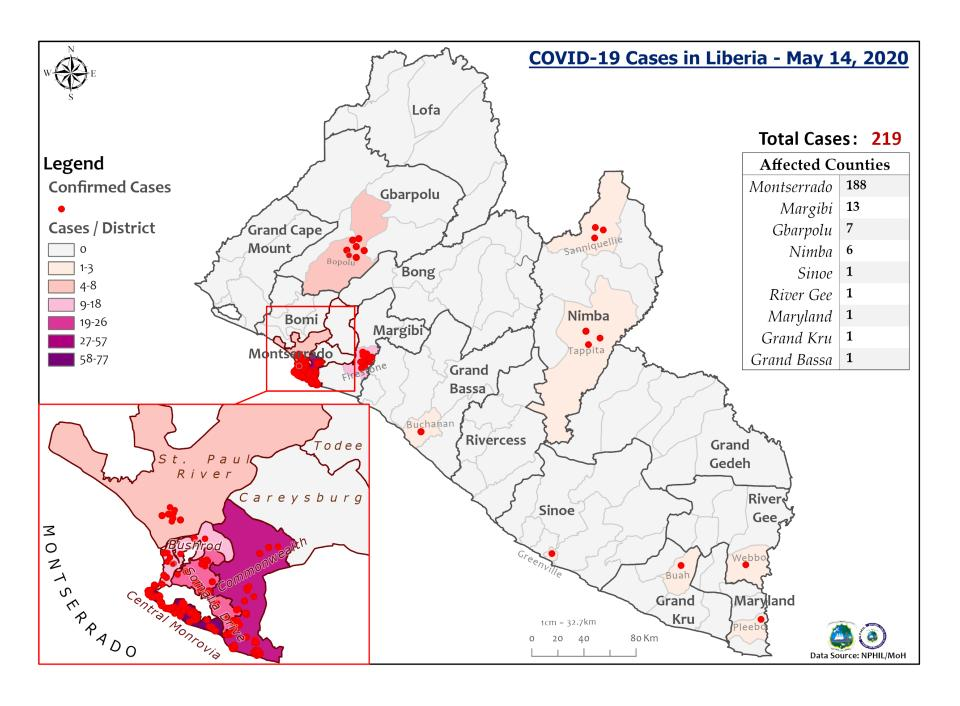
			D	AILY REPO	ORT	
	New Sus	spected & H	ligh Risk	New	Laboratory	Confirmed
		Cases (Alive))	Suspect	Confirmed	Cases on
County	Suspect	High Risk	Total	Death	Cases	Contact List
Gbarpolu	0	0	0	0	0	0
Grand Kru	0	0	0	0	0	0
Margibi	0	0	0	0	0	0
Maryland	0	0	0	0	0	0
Montserrado	0	0	0	0	0	0
Nimba	0	0	0	0	0	0
River Gee	0	0	0	0	0	0
Sinoe	0	0	0	0	0	0
NATIONAL	0	0	0	0	0	0

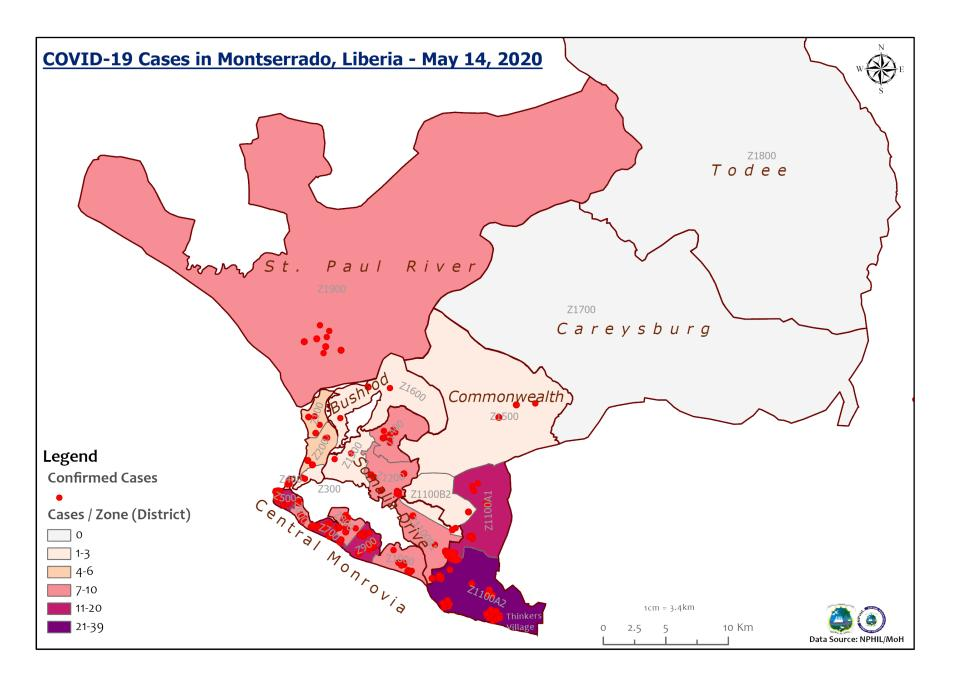
CUMULATI (ALIVE &	
Confirmed	Deaths
0	0
0	0
8	1
0	0
34	1
0	0
0	0
0	0
42	2

Cadre Cases and Deaths by Health Care Workers (16 March – 14 May)

	IVIONUSELLAGO		Margion		Nimba		River Gee		Sinoe		Sinoe		Gbarpolu Grand Kru		National (Total)	
Health Care Worker Cadre	Cases	Deaths	Cases	Deaths	Cases	Deaths	Cases	Deaths	Cases	Deaths	Cases	Deaths	Cases	Deaths	Cases	Deaths
Doctors	5	0	0	0	0	0	0	0	0	0	0	0	0	0	5	0
Pharmacists	1	0	0	0	0	0	0	0	0	0	0	0	0	0	1	0
Nurses	15	1	2	0	0	0	0	0	0	0	0	0	0	0	17	1
Radiologist	1	0	0	0	0	0	0	0	0	0	0	0	0	0	1	0
Physician Assistants	0	0	0	0	0	0	0	0	0	0	0	0	0	0	0	0
Lab Technician	3	0	1	0	0	0	0	0	0	0	0	0	0	0	4	0
Environmental Health Technicians	6	0	0	0	0	0	0	0	0	0	0	0	0	0	6	0
Microbiologist	1	0	0	0	0	0	0	0	0	0	0	0	0	0	1	0
Epidemiologist	1	0	0	0	0	0	0	0	0	0	0	0	0	0	1	0
Dieticians	0	0	5	1	0	0	0	0	0	0	0	0	0	0	5	1
Psychosocial Worker	1	0	0	0	0	0	0	0	0	0	0	0	0	0	1	0
Total:	34	1	8	1	0	0	0	0	0	0	0	0	0	0	42	2







Precautionary Observation Centers (POC): Admission and Discharges

		Precautio	nary Observati	on Centers	
County	New admissions	Currently in POC	Daily Discharges	Cumulative Discharges (not including transferred)	Moved to Treatment
Gbarpolu	0	0	0	0	5
Grand Bassa	0	0	0	0	0
Grand Kru	0	1	0	15	0
Margibi	0	0	0	0	0
Maryland	0	35	0	7	0
Montserrado	0	7	0	58	0
Nimba	0	3	0	14	0
River Gee	0	0	0	0	0
Sinoe	0	22	0	82	0
NATIONAL	0	68	0	176	5

Treatment Unit Daily Report – May 14, 2020

	14 Military Hospital Treatment Unit											
New admissions	Daily Discharges	Cumulative Recoveries	Daily Deaths	Cumulative Deaths	*Currently in treatment	Available Bed Occupancy (%)						
1	3	106	0	1	48	45.9%						

Demog	Demographic Breakdown of Cases at 14 Military Hospital												
Total Census	Pregnant												
								<1	1-5	6-10	11-17		
48	39	9	19	29	47	1	1	1	2	1	5		

^{*47} confirmed cases + 1 special case = 48 total patients

Admissions, Currently in Treatment, and Discharges

	COVID-19 Treatment Units											
	New	Cumulative		Cumulative	Currently in Treatment	Total	Total Female					
Treatment Unit	admissions	admissions	Discharges	Discharges	Unit	Males	S	0-35 yrs	36+ yrs			
Chief Jallahlone Hospital,												
Gbarpolu	0	1	0	0	1	0	1	1	0			
Rally Time Hospital, Grand												
Kru	0	1	1	1	0	1	0	0	1			
Jackson F. Doe Hospital,												
Nimba	0	1	0	0	1	1	0	1	0			
Ganta Methodist Hospital,												
Nimba	0	1	1	1	0	1	0	0	1			
Pleebo Health Center,												
Maryland	0	1	0	0	1	1	0	1	0			
Fish Town Hospital, River												
Gee	0	1	0	1	0	1	0	0	1			
F. J. Grant Hospital, Sinoe	0	1	0	1	0	1	0	1	0			
Total	0	7	2	4	3	6	1	4	3			

Laboratory Samples Evaluated – May 14, 2020

Laboratory	Total	New Positive	Repeat Positive	Initial Negative	Repeat Test Negative	Indeterminate
NPHRL	88	4	20	14	33	17
Total	88	4	20	14	33	17

Summary of COVID-19 Contact Tracing in Response Counties


County	New Contacts Line listed	Cumulative Contacts	No. of Health Care Workers as Contacts	Cumulative no. of Health Care Workers as contacts	Contacts became a case	Cumulative contacts that became a case	Contacts Completed 14 Days	Cumulative Contacts Completing 14 Days	Contacts Under Follow-up	Contacts lost to Follow-up
Montserrado	0	1659	0	256	0	54	0	1185	348	126
Margibi	0	158	0	80	0	11	0	74	84	0
Grand Bassa	0	0	0	0	0	0	0	0	0	0
Maryland	0	45	0	16	0	0	0	7	45	0
River Gee	0	72	0	1	0	0	0	0	72	0
Sinoe	0	104	0	15	0	0	0	82	22	0
Grand Kru	0	117	0	0	1	1	11	95	3	0
Gbarpolu	1	43	7	7	0	5	0	0	44	0
Nimba	0	277	24	24	1	1	266	266	50	0
National	1	2475	31	399	2	72	277	1709	668	126

^{*}Data reconciliation is currently ongoing in Montserrado thereby leading to incomplete information on the county record. The national team is closely working with the county to resolve on the completion of the data cleaning

PHEOC Call Center Report (May 11, 2020)

CALLS AND TRIAGE from Hotline/Call Center-4455	Number
Live calls	6
Repeat calls	0
Deaths reported	4
Repeat Deaths report/follow-up	9
Non-Medical Calls	71
Non-Medical Calls Repeat/Follow-up	2
Prank calls	462
Total Calls	554

Calls by Category Excluding Prank (n=92)	Percentages		
Medical Calls	6		
Non-Medical Calls	19.9		
COVID-19 related calls	73.4		



Thank you for Listening